

IPD3

Imaging Photon Detector

The Photek IPD3 is based on a true single sensor that photon counting uniquely provides simultaneous position and timing information for each detected photon. The camera outputs a continuous stream of photon detection location and time (x, y, t), with a spatial resolution of 100 μm and a timing resolution of 10 ns. The IPD3 is perfect for continuous imaging of processes with very low light levels over wide fields. The high resolution time tagging enables 100% duty cycle imaging of time resolved events. The IPD3 is highly customisable, with multiple options of image plane formats. sensitivity photocathodes and accessories that can be combined into complete turn-key systems. Operation has never been easier thanks to the plug-n-play USB interface, fully integrated power supply and intuitive Image32 software.



KEY ATTRIBUTES

- Noiseless photon counting
- High resolution position and time stamp for each photon
- Continuous data acquisition
- Variety of high QE, low noise photocathodes covering full UV to visible wavelengths
- Fully integrated high voltage power supply
- **USB** interface
- Easy to use software

APPLICATIONS

- Wide Field Time Correlated Single **Photon Counting**
- Bioluminescence Imaging of Luciferase and Aequorin
- Chemiluminescence Imaging
- ATP-Bioluminescence Studies
- Time resolved spectroscopy
- Fluorescence Lifetime Imaging
- Missile Warning
- Astronomy
- LIDAR
- Microtitre plate readers
- Autoradiography



SPECIFICATIONS

CAMERA

Readout Mode Real time image integration and X, Y, T list

Integration time Unlimited

Input Window Fused Silica (Fibre Optic optional)

Photocathode SB, Bi, S20, S25

High Voltage Integrated

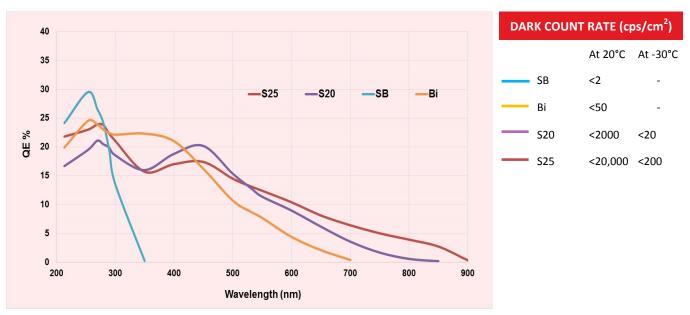
Interface USB 2.0

RESOLUTION	IPD318	IPD325	IPD340
Input diameter	18 mm	25 mm	40 mm
Typical Image Format (software scalable to 2k x 2k)	512 x 512	512 x 512	512 x 512
Pixel Size at Image Plane	35 μm	50 μm	80 μm
Limiting Resolution	18 lp/mm	15 lp/mm	12 lp/mm

TIMING

Time Resolution	10 ns
Maximum Count Rate	300,000 cps
Recommended count rate	< 100,000 cps
Local Count Rate (1 mm²)	50,000 cps
Event Deadtime	1.3 µs

QUANTUM EFFICIENCY CURVES



Note: The spectral graphs shown above are for indication only. Detectors with Fibre Optic input windows will have no response below 300nm. Please contact the Sales office to discuss your exact requirements.





FEATURES	BENEFITS
Noiseless single photon readout	Confidently detect the weakest light emission processes
No integration time	You are in control of how to integrate your data during and after the experiment
Simultaneous spatial and temporal resolution	Continuous time resolved imaging of the full field-of-view to optimise observational efficiency
Optional Fibre Optic Input	Enhance signal collection by placing your sample directly on the detector
USB Interface	Plug-n-play operation
Image 32 Software	Easy to use software specifically designed for intensified cameras
Fully integrated power supply	No troublesome high voltage cabling
High QE Image Intensifiers	Best-in-class QE throughout the UV ensuring best overall signal-to-noise
Highly customizable	Options include three sensor sizes, custom anode configuration, gating and a wide variety of accessories

ACCESSORIES

Photek has a full range of accessories, enabling our customers to design a complete experimental set-up that works as a system straight out of the box. Contact our experts to help you design the perfect solution for your application.

COMPONENT	FUNCTION
Cooled Detector Head	Provides reduced dark counts
Dark Box	Light tight box with 500 mm x 500 mm working area, focus adjustment and reagent capillary tubes
Sample Stage	Image samples on a temperature controlled stage
Temperature Controller	Control cooled detector heads and sample stages
LED Light Box	Selectable LEDs to provide uniform sample illumination







IPD3



SOFTWARE

To harness the power of the IPD3 Camera, Photek provides its unique and easy to use imaging software. The Image32 image processing software provides a wide range of tools for manipulating images and analyzing data.

A simple to use dialog box for controlling the camera is provided for camera setup. A live display shows integrated data in real-time. A count rate trend graph shows how the count rate changes over time.

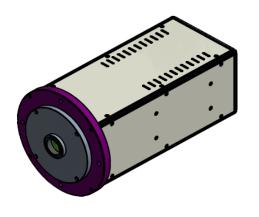
Contact Photek for customization of Image32 for your application.

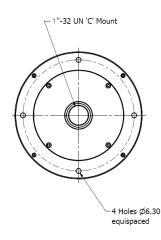


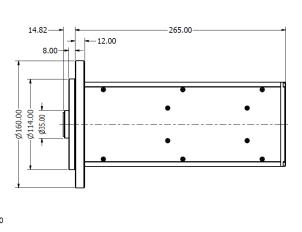
Included with the IPD3 Camera: AC Power Brick and mains cable, USB 2.0 Camera Cable, Image32 Software. User Manual

Computer Requirements	Operating Conditions
Processor: i5 CPU, 2GHz minimum	Operating Temperature: 10°C to 40°C
RAM: 4GB minimum	Relative Humidity: <70% (non-condensing)
Operating System: Windows 7,8,10	Storage Temperature: 0°C to 55°C
USB 2.0 port available	Power Requirements
Minimum Monitor Resolution: 1024 x 768	12V Power brick supplied, 100-240 VAC, 50-60 Hz

VERSIONS AVAILABLE IPD325*—standard housing option





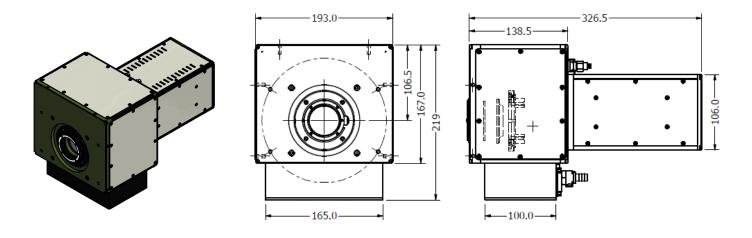


IPD3

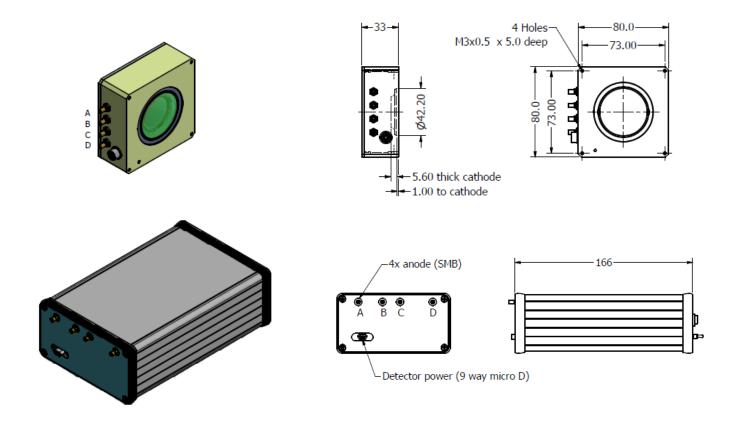


Cooled IPD340*

Mechanical housing is the same for all sizes (18mm and 25mm diameter sizes)



IPD325* Detector and Controller



*Note: Specific spectroscopy mounts are available on request